Cherry Class Newsletter

Dear parents/carers,

I hope that you are all well and keeping safe. Please find an overview of the activities set for this week. Please do not worry about completing it all just complete what you can.

Please keep all work together in the book that I sent home, do not worry about trying to upload it to eschools.

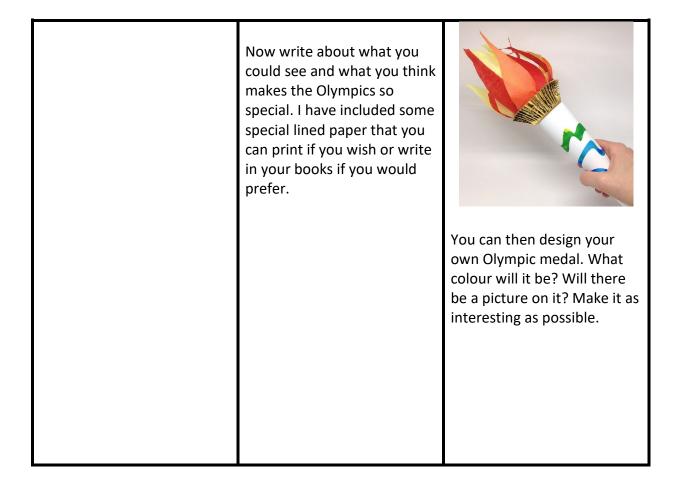
Please do not hesitate to email if you have any questions, our class email is now available so you can directly email me through that. I will check this once a day on school days. Please look after yourselves and best wishes for the time that the school is closed. I look forward to seeing you all again soon.

This term there will be a theme for each week and most of your learning for the week will be based around that theme. This week our theme is Rumble in the Jungle.

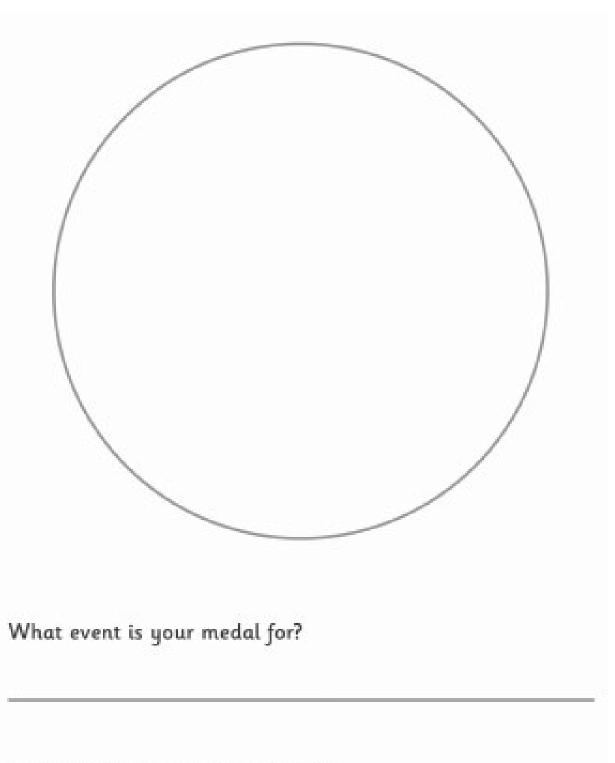
Kind regards,

Sophie Lazar.

Maths	Phonics	Reading
Sports day maths These are some mastery cards to challenge you understanding. The questions get harder on each page so just get as far as you can. Races If you can, have some running, hopping and skipping races with other people. For first place it's 4 points, second place is 3 points and third place is 2 points. the end the totals Who won?	There is a split digraph spotter activity. Look really carefully at the words! Read with an adult if it's a bit tricky! You then have a phase 4 tricky word booklet to complete.	Please ensure you are reading every day and record this in your reading record. For additional reading support, I can recommend the following programme: https://www.phonicsplay.co. uk/ You have another long reading comprehension this week. You may need to read it more than once! Read the text very carefully to find the answers.
RE	Writing	Craft
This week our focus in RE is Kindness. Please see separate sheet.	Our writing this week is based around our Sports theme.	Have a go at making your own Olympic torch.
	Watch a clip from the Rio 2016 Olympics. There are lots on Youtube.	



Design your own Olympic medal



What position is your medal for?



Remember to print from page 2 to avoid wasting paper and ink. If you do find me, then visit **twinkl.co.uk** to find out why **millions of educators** worldwide love twinkl.

A brief word about copyright...

By downloading this resource, you agree to the following:

You may use this resource for personal and/or classroom use only.

resource. If you love these resources, why not let others know about Twinkl?



You must not reproduce or share this resource with others in any form. They are more than

In order to support us, we ask that you always acknowledge www.twinkl.co.uk as the source of the



welcome to download the resource directly from us.


You must not host or in any other way share our resources directly with others, without our prior written permission.

We also ask that this product is not used for commercial purposes and also that you do not alter the digital versions of our products in any way.

Thank you for downloading!

Twinkl Educational Publishing. Your first choice for easy to use, trusted and high quality teaching materials for educators and parents worldwide - professionally crafted materials with a personal touch.





KEY CONCEPT/MESSAGE:

Kindness is one of the most powerful ways we show that we love and care, for ourselves, others and the natural world. The Gospels show many examples of Jesus showing kindness to all in society. Sometimes a simple act of kindness can be transformational.



BIBLE STORY OF THE WEEK:

The Parable of the Good Samaritan (Luke 10: 25-37) (Good News Translation)

And Jesus concluded, "In your opinion, which one of these three acted like a neighbour toward the man attacked by the robbers?"

The teacher of the Law answered, "The one who was kind to him."

Can you think of a time that you have shown kindness? Is it always easy to show kindness?

Dear June,



I am having a really super holiday in

Greece! The huge hotel we are staying in has a pool with a flume! When I'm not in the pool, I like to race my brother to the beach and eat ice cream cones in the shade.

In the evening, we sit around the fire and play games. The food here is yummy. Yesterday, I had chocolate cake and apple pie for pudding!



Tomorrow, we are going on a blue boat to an island called Crete. I hope we will see some stone ruins.

I can't wait to see you when I get home.

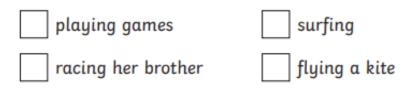
Kate xxx

Questions

1. Find and sort the words with split digraphs.

'a-e'	'e-e'	ʻi-e'	'o-e'	'u-e'

2. What has Kate been doing on holiday? Tick **two**.



- 3. What does Kate hope to see in Crete?
- 4. What do you like to eat on holiday?